









WELCOME

BRIEFING ROLLING START







FAYAT BENTLEY COOD























Reminder of the French law



We remind you that the EVIN law of January 10, 1991 prohibits all so-called "advertising" brands and/or incitement to the consumption of alcohol and tobacco.

Therefore, you are asked to modify the brand or acronym so that it cannot be recognized at first glance.































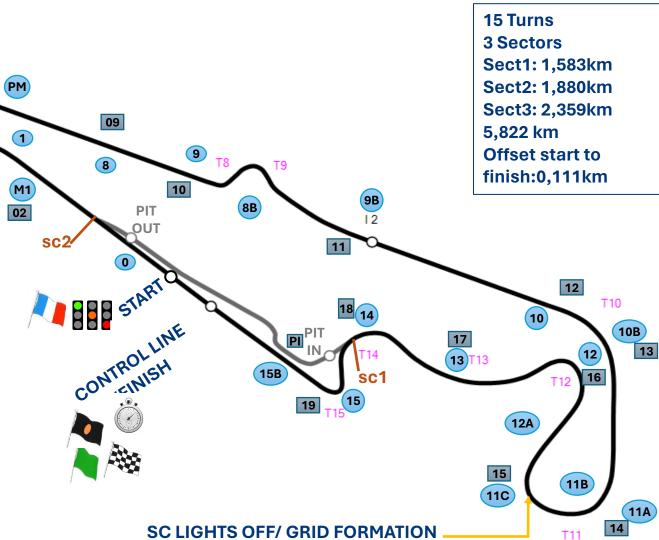


TRACK MAP















⁶ 6

3 04

2B

03

06

| 1 | **05**|

T5 5





08

T2 2

















PIT LANE



PIT OUT





SAFETY CAR LINE 2

60 KM/H END **RED FLAG LINE**

CONTROL FINISH LINE

PIT IN 60 KM/H

SAFETY CAR LINE 1

PIT IN AT :5,454 km

<u>PIT OUT AT: 0,279km</u>

OFFSET FINISH LINE TO

START LINE: 111 Meters

PIT IN TO PIT OUT: **541 Meters**











START LINE





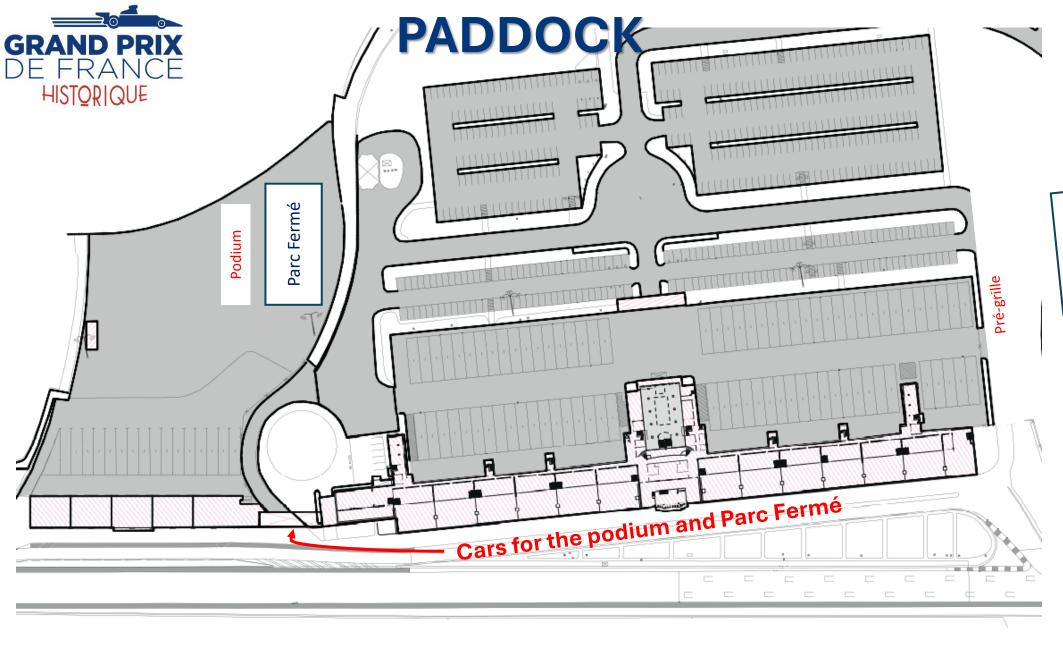


































F2 Classic Interseries

F3 Classic





PIT EXIT LIGHT REPEATER





























PIT EXIT



END OF THE SPEED LIMIT AT THE LINE & BOARD

PAY ATTENTION TO THE LIGHT AND RESPECT IT!



























PIT EXIT



YELLOW ARROW
FLASHING TO ADVISE
CARS IN THE STRAIGHT
LINE OF CARS LEAVING
THE PIT





























PIT EXIT WHITE LINE

RESPECT THE WHITE LINE UNTIL THE END & THE SC 2 LINE
































ESCAPE ROAD AT T1


































TRACK LIMITS





BOLLARDS TO ENFORCE TRACK EDGES T2-T7-T8

WHITE STRIPES
ARE NOT
CONSIDERED TO
BE RACING
ROADS



























ESCAPE ROAD T3 T4/T5



KEEP LEFT



























SAFETY TRACK OPENINGS IN ORANGE

SAFETY



TRACK LIGHT PANEL

MARSHAL POST

EXTINGUISHERS





























PIT ENTRY T14



KEEP YOUR RIGHT AT T13 EXIT



























PIT LANE SPEED LIMIT





























PIT ENTRY

Hold the LEFT





























PITLANE'S TIMING LINE

Pit in



Pit out






























WORK IN THE PIT LANE





























STOP AND GO AREA

































































STARTING PROCEDURE

ROLLING START 2X2 pole position Left Hand Side

AT THE END OF THE START PROCEDURE


H= Green flag start of the formation lap

- Formation lap behind Pace Car
- Grid formation 2X2 at T11

Stop warming up your tyres T 10

- Pace Car return into the pitlane
- Leader maintain the speed and cars stay in formation 2X2

False start = Drive Through































GRID FORMATION 1-1 SHIFTED
































IF IS A CAR MISSING LET THE HOLE































START LIGHT GANTRY



LIGHTS ON



ALL GREEN = START



EXTRA FORMATION LAP































RACE DIRECTOR SIGNALLING AREA RHD CONTROL LINE /FINISH LINE/ SC RESTART LINE















DRIVE THROUGH

STOP&GO



























START GANTRY RD SIGNALS REPEATER













DRIVE THROUGH

STOP&GO



T PAUL RICARD









CIRCUIT PA

















PENALTIES TRACK LIMITS

QUALIFYING PRACTICE:

1st time: Warning on screen 2nd time: Lap time deleted

3rd time: Lap time and best time of session cancelled

RACES:

1st time: Warning on screen

2nd time: Message on screen & Remove 5 seconds for

each track limit

If Overtaking in track limit, place not returned => Drive

Through
































































FULL COURSE YELLOW PROCEDURE

ONLY DURING QUALIFYING SESSION



SLOW DOWN, OVERTAKING IS NOT ALLOWED (max 80km/h)
BE CAREFUL ABOUT HAZARD ON TRACK, MARSHALS ...



























RED FLAG PROCEDURE



- FREE PRACTICE & QUALIFYING SESSION: Time suspended, all cars must slow down, overtaking is forbidden, be careful about hazard on track, return to the pit lane. If it's possible, the session will be resume at green light at pit exit for the rest of the time.
- <u>RACES:</u> Time suspended, all cars must slow down, overtaking is forbidden, be careful about hazard on track, return to the pit lane AND stay in the fast lane. Follow Marshal's instructions. The race will be resume under a safety car procedure























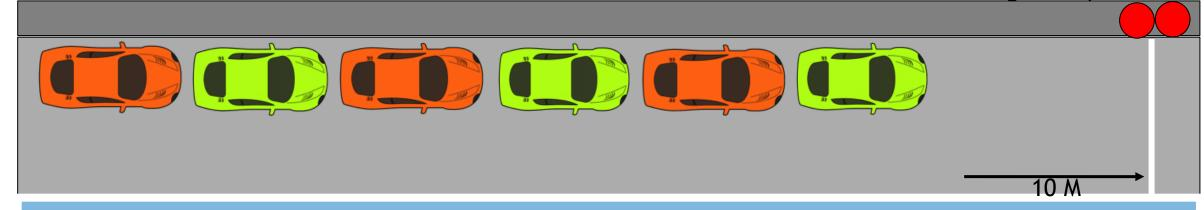




RED FLAG LINE IN THE PIT LANE



lights at pit exit



box

box



















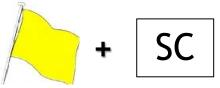




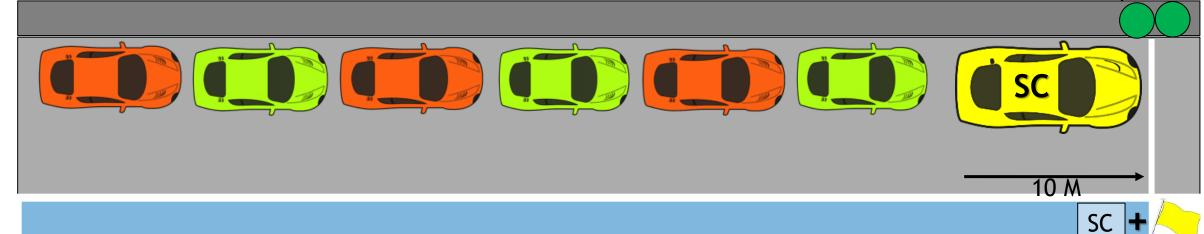




RESUME of THE RACE WITH SC



Feux sortie pit lane



box

box

























GRAND PRIX DE FRANCE HISTORIQUE

SAFETY CAR PROCEDURE

T6 All cars must slow down and form up in line behind the leader **T5 T4** The Safety car will join the track **SC** position with its orange lights on: **T9 T2** T10 T14 At each Marshal post and on the gantry: Start/Finish T13 T15 + SC + 1st lap SC position

























GRAND PRIX HISTORIQUE

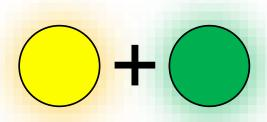
SAFETY CAR PROCEDURE

All cars must follow the SC everywhere it goes when its orange lights are on (escape road, pit lane...)

T5 T4 SC position **T2**



T6









Start/Finish





1st lap SC position

T14

T15



T13



T10













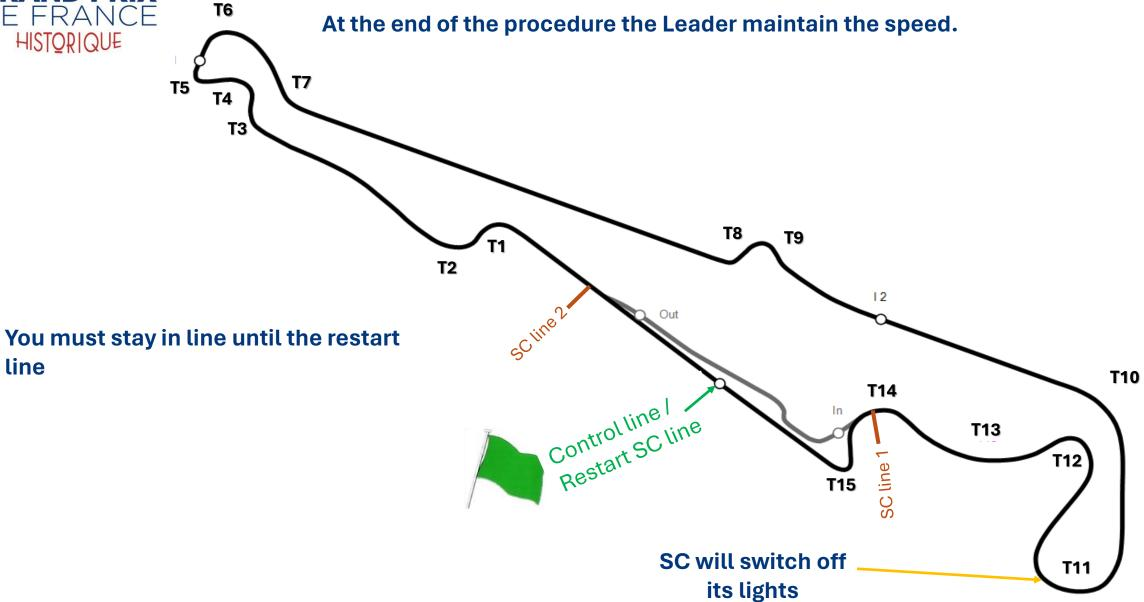




T9

GRAND PRIX DE FRANCE HISTORIQUE

SAFETY CAR PROCEDURE





























SC RESTART LINE





































THANK YOU FOR YOUR ATTENTION & ENJOY YOUR RACE WEEK-END

Race Director























